amtico marine



Marine Standard Flooring. Tailored to you.

LVT flooring for the marine sector

UK made to order

0.55 mm wear layer



Contents

ntroduction to Marine	
Marine Planks and Tiles	1
Vood	1
Stone	1
Abstract	1
aying Patterns	2
Simple Patterns	3
Project	4
Project Motifs & Borders	4
Motifs & Borders	4
-	
Motifs & Borders	5
Motifs & Borders	4
Motifs & Borders	5

Marine Standard Flooring.

Tailored to you.

Designer flooring specifically created for the marine sector.

Premium designs, inspired laying patterns, and the freedom to create something completely bespoke – use Amtico Marine to shape unforgettable customer experiences, at the highest industry safety standards.

32 Unique products

28 Marine laying patterns

3 Ways to spec

Creative adventures.

The interior design of any ship is the cornerstone of the onboard experience. And when every space, from cabin to ballroom, has a bespoke look and feel, a vessel becomes a high-end resort, not just a mode of transport.

The Amtico Marine collection is aimed at specifiers who are creating individual-level experiences and realising these personal touches at scale. Giving form to a vessel's brand experience while delivering quality and service rooted in a deep understanding of the realities of shipbuilding.

Complete safety.

Incredible performance, made to last. Officially accredited and rigorously tested, this collection is specifically created to deliver optimum performance and safety.



Wheelmark & Flagmark approval:

Amtico Marine is approved by Lloyd's Register Marine Deutschland GmbH (LRMD) to the Marine Equipment Directive and SOLAS; and approved by Lloyd's Register Marine limited (LRM Ltd).




Peace of mind between cleaning cycles:

Our active antimicrobial technology has been proven to reduce bacteria present by more than 99% over 24 hours¹.



Effective fire resistance:

Verified low surface flammability.



Amtico Bio

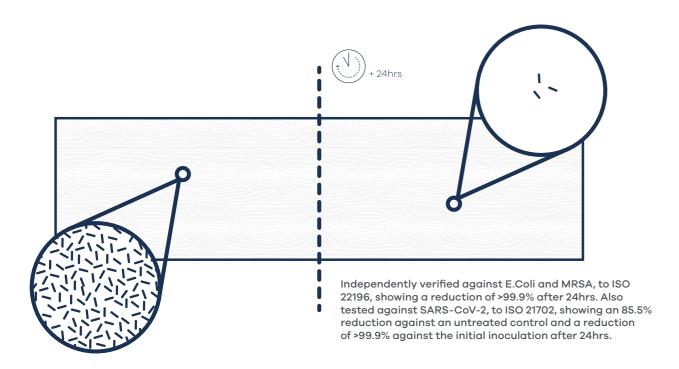
Antimicrobial

Any offshore locations, from oil rigs to luxury liners, are perfect grounds for bacteria to survive and multiply, due to people carrying out group activities in very close proximity.

So we have added our high-performance antimicrobial protection to the Amtico Marine collection. The ionic silver additive provides a hygienic surface where bacteria cannot multiply or survive.

Under independent tests this active ingredient has been proven to reduce bacteria present by > 99.99% over 24 hours.

This means Amtico Marine provides an extra layer of defence between cleanings and gives customers increased peace of mind.





"If extra levels of hygiene are needed, it's reassuring to know this floor is tested and proven to provide it."

John Baggaley
Technical Specialist

Specify Amtico Bio



Now available across the Marine collection, Amtico Bio is our first bio-attributed LVT flooring.

Bio-attributed PVC, from renewable biomass sources, saves over 90% of the CO₂ during its manufacture compared to PVC made from fossil fuels. Amtico Bio uses bio-attributed PVC, offering the same performance and finish with a reduced carbon footprint.

Carefully selected and audited sources of renewable biomass are used to create the ethylene which is converted into our bio-attributed PVC. This includes sources such as crude tall oil (CTO) or used cooking oil (UCO), with traceability guaranteed throughout every stage via our ISCC Plus accreditation.



^{*}Our Amtico Bio option will include 36% of Bio-attributed Content.

Choose any of our Marine planks and tiles in a single colour and size to create a floor with simple elegance. Or design your own combinations of colours and sizes to make something that will deliver real impact.

Marine Planks



184.2 x 1219.2 mm



76.2 x 914.4 mm



114.3 x 914.4 mm



152.4 x 914.4 mm





304.8 x 609.6 mm

457.2 x 457.2 mm

304.8 x 457.2 mm

and Tiles





304.8 x 304.8 mm



Samples and support

We offer expert support worldwide, with a free online global supply service for samples. Your local Area Sales Manager will also be happy to supply full size samples.



Wood















































Worn Ash AM5W2539

Sun Bleached Oak AM5W2531

Manor Oak AM5W7970

Estuary Pine AM5W3028

Shibori Sencha AM5W7780


Warm Teak AM5W2517

Warm Cherry AM5W2506

Exotic Walnut AM5W2541

Black Walnut AM5W2534

Stone



MP019 - Polygon Key I Compass Motif I Plank Border I Piping Border









Lloyd's Register Marine limited (LRM Ltd)



Ceramic Frost AM5S1591



Crema Travertine AM5S1589



Ceramic Ecru AM5S3592



Plaza Concrete AM5S3070



Ceramic Dark AM5S3566



Dry Stone Cinder AM5S4433




Ceramic Flint AM5S2594



Ceramic Coal AM5S4422

Abstract



Linen Weave - Broken Bond | Satin Weave stripping | Coastal Pine - Stripwood















Linen Weave AM5A3800



Satin Weave AM5A3805



Linear Metallic Steel AM5ALA21

The power of pattern

Wayfinding, zoning, mood and impact – the power of floor design is hard to overstate. We present a carefully balanced selection of laying patterns each with pre-defined product combinations that effortlessly cover everything from large scale circulation areas to intimate decorative spaces.



Small Parquet

The timeless sophistication of a wooden parquet floor can never be over-stated. Single colour designs celebrate the varied beauty of the wood grains, while the combinations opposite introduce a more contemporary edge.

TILE SIZE 76.2 x 228.6 mm



Small Parquet - MP006 Warm Teak



Small Parquet - MP007 Traditional Oak



Small Parquet - MP008 Honey Oak



Small Parquet - MP009 Coastal Pine



Small Parquet - MP010 Black Walnut



Small Parquet - MP011 Nordic Oak & White Ash



Small Parquet - MP012 White Ash & Nordic Oak



MP011 - Small Parquet



MP005 - Large Parquet

Large Parquet

If you have a larger space but still want the timeless sophistication of parquet, these two highly useable colourways in a larger size are perfect for flooding a space with a flowing herringbone design.

TILE SIZE 114.3 x 457.2 mm



Large Parquet - MP004 Royal Oak



Large Parquet - MP005 Sun Bleached Oak

 $\mathbf{4}$ 25



MP017 - Pleat I White Ash - Stripwood

Pleat

The precise geometry in this seemingly simple design works brilliantly to bring direction and movement to a floor. Our design team have selected a combination of elegant single woods as well as lively multi-product creations to show how truly versatile Pleat can be.

TILE SIZE 114.3 x 457.2 mm



Pleat - MP014 Nordic Oak



Pleat - MP016 Satin Weave, Ceramic Frost & Plaza Concrete



All laying patterns can be ordered using the simple code.



Pleat - MP015 Estuary Pine



Pleat - MP017 White Ash, Dusky Walnut, Nordic Oak, Sash Oak & Sun Bleached Oak

Basket Weave

The directional, precision cut pieces in this classic weave are perfect for showcasing the highly realistic colours and grain textures of Amtico Marine woods.

TILE SIZE

76.2 x 304.8 mm 114.3 x 114.3 mm (key)



Basket Weave - MP002 Honey Oak



Basket Weave - MP003

Castel Weave


Castel Weave brings the drama and decoration of traditional parquetry but without the weight of real wood. From ballrooms to piano bars - this decadent floor demands to be looked at.

TILE SIZE

304.8 x 457.2 mm 107.7 x 431.0 mm



Castel Weave - MP001 Sash Oak



 $\ensuremath{\mathsf{MP002}}$ - Basket Weave I Plank Border, Black Walnut Stripping




MP027 - Check I Pale Ash - Stripwood, Plank Border

Check

A timeless pattern that's all about the colour combinations. Choose bold monochrome for a classic bar/diner, or a tonal palette for a soft, more contemporary finish.

TILE SIZE

152.4 x 152.4 mm



Check - MP027 Ceramic Frost & Ceramic Coal



Check - MP028 Plaza Concrete & Ceramic Frost

Polygon Key

Polygon Key provides pattern on a grand scale. The clean lines and simple shapes combined in a tonal palette create a decadent, luxury feel. Or, mix contrasting hues for a more dramatic, impactful statement.

TILE SIZE

431.8 x 863.6 mm 304.8 x 304.8 mm



Polygon Key - MP019 Ceramic Frost, Ceramic Ecru & Plaza Concrete




Polygon Key - MP020 Plaza Concrete, Ceramic Flint & Ceramic Coal

Key Stone

An iconic pattern in two versatile sizes. Key Stone Mini has a bold, graphic effect whereas Key Stone Small achieves a more classic Victorian look. Amtico's design team have employed complementary and contrasting colour palettes to create a selection of floor designs for grand dining rooms and lobbies right through to small chic bathrooms.

TILE SIZE


Mini: 152.4 x 152.4 mm 50.8 x 50.8 mm (key) **Small:** 304.8 x 304.8 mm 50.8 x 50.8 mm (key)




Key Stone Mini - MP023 Ceramic Frost & Ceramic Coal (key)



Key Stone Small - MP025 Ceramic Ecru & Linen Weave (key)




Key Stone Mini - MP022 Crema Travertine & Ceramic Coal (key



Key Stone Mini - MP024 Ceramic Ecru & Linen Weave (key)



Key Stone Small - MP026 Plaza Concrete & Linen Weave (key)




 $MPO13-Woven I\,Ceramic\,Frost-Uniform\,Tile\,Border\,I\,Piping\,Border\,I\,Diamond\,Border\,I\,Offset\,Stripe\,Border\,I\,Ceramic\,Frost-Uniform\,Tile, Cirrus\,Air\,Stripping\,Border\,I\,Diamond\,Bo$

Woven

Perfect for detailed feature floors, Woven's impactful monochrome colourway emulates the feel of decorative ceramic tiles. Our precision cut LVT pattern pieces are larger than a traditional ceramic tile and more lightweight, so they go down quickly and easily for a striking result.

TILE SIZE

228.6 x 228.6 mm 107.6 x 323.3 mm



Woven - MP013 Ceramic Coal & Ceramic Frost



MP018 - Flagstone

Flagstone

Achieve a classic flagstone design without the weighty materials. This traditional pattern combines a soft concrete feel with clean directional lines.

TILE SIZE

152.4 x 152.4 mm 152.4 x 304.8 mm 304.8 x 304.8 mm 152.4 x 457.2 mm 304.8 x 457.2 mm **Stripping:** 4.0 x 914.4 mm



Flagstone Large - MP018 Plaza Concrete & Satin Weave Stripping

Random Stone

This highly versatile shifting block pattern is perfect for delivering uniformity in a large space. The contrasting stripping throws out defined unbroken lines, making it perfect for zoning and wayfinding in circulation areas on a vessel.

TILE SIZE



Random Stone - MP021 Ceramic Flint & Ceramic Ecru Stripping



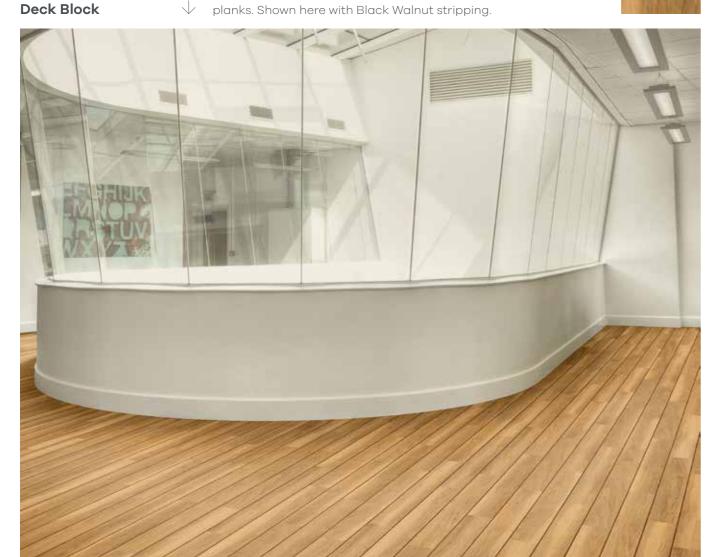
All laying patterns can be ordered using the simple code.

Enhance every on-board experience

Whether it's for a hard-working commercial vessel or a luxury cruise liner, material selection is central to a user's experience.

Our versatile plank and tile sizes are the perfect basis for any interior scheme, delivering high-performance with real design impact.





A directional grain in long elegant planks creates lovely flow.

Stripwood



Coastal Pine



Uniform Tile





Square, bevelled tiles laid with stripping give a realistic ceramic feel, and are easy to maintain in high traffic spaces. Shown here with Ceramic Ecru stripping.

Ceramic Dark



Honey Oak



Spirit of the Wild


Location: Tasmania, Australia **Sector:** Eco-tourism

"Spear Green Design are very comfortable specifying Amtico for many reasons – the main one being we have never had an issue in over 10 years, having specified Amtico on vessels from 30 feet to 30,000 tonnes.

We had specified Amtico on two successive vessels previously for this client – it was, therefore, the logical and safe move to use the same tried and proven product once again."

Jeremy Spea

Founder and Director, Spear Green Design





Credit: Spear Green Design www.speargreen.com.au

35m-long with a capacity of 192 passengers, Spirit of the Wild is a purpose-built, luxury eco-tourism catamaran. Unlike entirely fossil fuel-driven vessels, Spirit of the Wild uses a unique hybrid propulsion system to provide passengers with a silent and more sustainable experience on the UNESCO protected Gordon River. Luxurious yet robust, all areas within Spirit of the Wild are marine code compliant, including Amtico Marine LVT on the Premium Upper Deck of the vessel.

Rigorously tested for durability, Amtico Marine is designed to withstand the everyday demands of a busy tourist vessel – ensuring easy maintenance for a floor that looks as good as new each morning.

Amtico Marine's enhanced composition provides essential health and safety benefits including slip and fire resistance, and the new Amtico Marine collection will further benefit from an

antimicrobial coating, providing lasting protection against bacteria such as MRSA and E.coli.

In addition to the collection's technical benefits, Amtico Marine's carefully crafted designs can be used to enhance the customer's experience through clear and clever design choices. Quarter-turned tiles in a Uniform Tile laying pattern, as seen at the Spirit of the Wild's food stations, create interest and subtly identify the servery areas.

What's more, the Amtico Marine borders found on the Spirit of the Wild's passageways act as a clever and robust zoning tool, helping guests navigate their way through the designated spaces of the catamaran – supporting both guests and crew.

*Please note the products used in this case study are now discontinued. We would recommend Mirus Cotton (AM5A6110) and Warm Cherry (AM5W2506) as an alternative to achieve a similar aesthetic.

Marine Design Service



The bespoke process

Developing your design

Our highly skilled CAD team will create a drawing of the final floor that our manufacturing experts will turn into a reality. The drawing approval process is collaborative, expertly managed through your Amtico representative to ensure that the final floor meets the specification.

Adding a personal finish


Over 50 years of manufacturing expertise means we have advanced finishing techniques and can add the finest of details – creating bespoke shapes, sizes and colours that no-one else can.

Hands-on checks

Our quality team test lays every bespoke design floor in our UK factory before shipping. This crucial part of the process means you can rely on Amtico flooring to fit first time and meet your tight project deadlines, even with the most intricate design.












Minimum orders apply for bespoke floors. Please speak to your local Amtico representative.

First class finishes

Whether you're drawing inspiration from the golden era of liners or reimagining nautical adventures, create a focal point and moment of individuality with our range of borders and motifs. From the simple to the elaborate, Art Deco or Gothic, define walkways and feature floors with Amtico motifs and borders.



Motifs

Compass AM5MC801A

Diameter 1700.0 mm

Product

Ceramic Coal, Nordic Oak, White Ash & Sash Oak







Compass Small AM5MC802A Diameter

850.9 mm

Product
Ceramic Ecru,
Ceramic Flint,
Ceramic Frost
& Dry Stone
Cinder

Apollo AM5MC230A

> **Diameter** 889.0 mm

Product

White Ash & Nordic Oak



Myron AM5MC160A

Diameter 914.4 mm

Product Honey Oak



Diameter 889.0 mm

Product
Pale Ash,
Royal Oak &
Black Walnut





Small Star AM5MC300A

Diameter 609.6 mm

Product

Ceramic Coal, Plaza Concrete, Ceramic Flint & Ceramic Dark



Pavillion AM5MC9501A

Diameter

1562.1 mm

Product Shibori Sencha

Simple or elaborate, define a floor with an Amtico border.

Letters indicate a product of your choice.



Piping

Border AM5B6400A – 12.7 x 914.4 mm

Shown here in AM5W2518 Pale Ash & AM5W2514 Traditional Oak



Offset Stripe

Border AM5B7000A – 38.1 x 914.4 mm

Shown here with AM5S3070 Plaza Concrete & AM5S2594 Ceramic Flint



Bevelled Diamond

Border AM5B270BA – 76.2 x 914.4 mm Corner AM5C27SBA - 76.2 x 76.2 mm

Shown here in AM5S4422 Ceramic Coal & AM5S1591 Ceramic Frost *45° angle corner also available



Etch

Border AM5B8060A - 152.4 x 914.4 mm Corner AM5C806SA - 152.4 x 152.4 mm

Shown here with AM5W2504 Honey Oak & AM5W2530 Royal Oak

*45° angle corner also available

Stripping

Add contrast, create a grout effect or define tile and plank shapes with Amtico feature stripping. Available in a choice of five sizes.

Feature stripping is available in the following sizes, 2 mm thickness, bevelled*

4.0 mm x 914.4 mm 6.4 mm x 914.4 mm 9.5 mm x 914.4 mm 12.7 mm x 914.4 mm 19.1 mm x 914.4 mm Cirrus Air AM5W8100 Black Walnut AM5W2534 Crema Travertine Ceramic Ecru AM5S1589 AM5S3592 Satin Weave Honey Oak AM5A3805 AM5W2504

Marine Plain Black AM5ASC22

For our full range of borders please visit **amtico.com/commercial/borders**

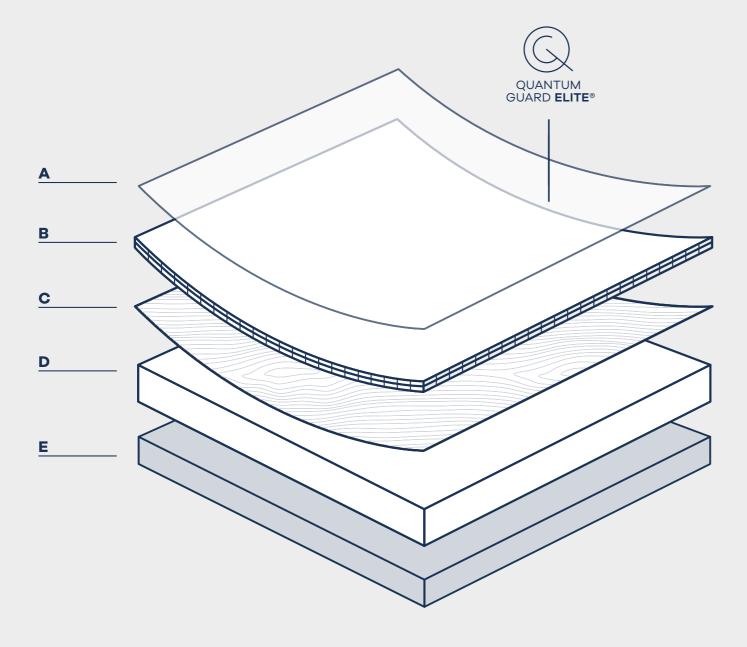
^{*}Sizes shown are not actual size.

Product Availability

Size & Specification:				Straight Grain									Cross Grain			
Product Code	Product Name	Surface Texture	Sizes	76.2 × 914.4 mm (3" × 36")	114.3 × 914.4 mm (4.5" × 36")	152.4 × 914.4 mm (6" × 36")	Xtra 184 × 1219.2 mm (7.25" × 48")	304.8 × 304.8 mm (12" × 12")	304.8 × 457.2 mm (12" ×18")	457.2 × 457.2 mm (18" × 18")	304.8 × 609.6 mm (12" × 24")	76.2 × 914.4 mm (3" × 36")	114.3×914.4 mm (4.5"×36")	152.4 × 914.4 mm (6" × 36")	00 × × × × × × × × × × × × × × × × × ×	
AM5W2534	Black Walnut	Tick		•	•	•	•									
AM5W3029	Coastal Pine	Tick		•	•	•	•									
AM5W2542	Dusky Walnut	Tick		•	•	•	•									
AM5W3028	Estuary Pine	Tick		•	•	•	•									
AM5W2541	Exotic Walnut	Tick		•	•	•	•									
AM5W2533	Featured Oak	Tick		•	•	•	•									
AM5W2504	Honey Oak	Tick		•	•	•	•									
AM5W7970	Manor Oak	Tick		•	•	•	•									
AM5W2550	Nordic Oak	Tick		•	•	•	•									
AM5W2518	Pale Ash	Tick		•	•	•	•									
AM5W2530	Royal Oak	Tick		•	•	•	•									
AM5W3032	Sash Oak	Tick		•	•	•	•									
AM5W7790	Shibori Lapsang	Tick		•	•	•	•					•	•	•	•	
AM5W7780	Shibori Sencha	Tick		•	•	•	•					•	•	•	•	
AM5W2531	Sun Bleached Oak	Tick		•	•	•	•								П	
AM5W2514	Traditional Oak	Tick		•	•	•	•									
AM5W2506	Warm Cherry	Tick		•	•	•	•									
AM5W2517	Warm Teak	Tick		•	•	•	•									
AM5W2540	White Ash	Tick		•	•	•	•									
AM5W2539	Worn Ash	Tick		•	•	•	•									
AM5S4422	Ceramic Coal	Ceramic				•		•	•	•	•					
AM5S3566	Ceramic Dark	Ceramic				•		•	•	•	•					
AM5S3592	Ceramic Ecru	Ceramic				•		•	•	•	•				L	
AM5S2594	Ceramic Flint	Ceramic				•		•	•	•	•					
AM5S1591	Ceramic Frost	Ceramic				•		•	•	•	•					
AM5S1589	Crema Travertine	Ceramic				•		•	•	•	•					
AM5S4433	Dry Stone Cinder	Ceramic				•		•	•	•	•					
AM5S3070	Plaza Concrete	Ceramic				•		•	•	•	•					
AM5A3800	Linen Weave	Ceramic				•		•	•	•	•					
AM5A3805	Satin Weave	Ceramic				•		•	•	•	•					
AM5ALA21	Linear Metallic Steel	Ceramic			•	•	•	•	•	•	•		•	•	•	
AM5A6110	Mirus Cotton	Ceramic			•	•	•								•	



Made in Britain, built to sail the world.



Globally accredited, performance assured

Every Amtico Marine product comes with International Maritime Organisation (IMO) approval, which means it has low surface flammability, and passes stringent tests for levels of smoke toxicity.

How it works

Because Amtico Marine uses the industry's most technically advanced layering system, your project will benefit from the kind of high performance which underpins our reputation as industry leaders. Our world-leading Multiple Performance System helps deliver enhanced safety, underfoot comfort and high resistance to wear. The result is unrivalled durability and long-lasting appearance, even after years of cleaning and heavy traffic.

A. Quantum Guard Elite

Amtico's patented urethane formula provides superior durability and resistance against abrasions and stains. The reinforced low gloss finish is highly realistic.

B. High density 0.55mm wear layer

Toughened upper layer, giving excellent impact resistance and high clarity, allowing the product designs to shine through.

C. Design layer

Carefully crafted print films create the distinctive Amtico Wood, Stone and Abstract product designs.

D. Core layer

Enhances low smoke and flammability characteristics.

E. Backing layer

The foundation of the product which provides long lasting stability.

Total thickness of product: 2.0mm

Amtico Marine is:



Light and resilient



Highly flame and smoke resistant



A low emission product



Hard-wearing



Antimicrobial

Certificates



Amtico Marine is approved by Lloyd's Register Marine Deutschland GmbH (LRMD) to the Marine Equipment Directive and SOLAS; and approved by Lloyd's Register Marine limited (LRM Ltd).



All Amtico LVT products and Amtico Marine comply with Indoor Air Comfort Gold version 6.0 and are certified as low emissions products contributing to a healthy indoor environment.



Amtico Marine has been certified to achieve the M1 building materials emissions classification for indoor air quality from the Finnish Information Foundation RTS.



Our Quality system complies with BS EN ISO 9001 and our Health & Safety management system complies with ISO 45001. Both are certified by LRQA.



Recognised around the globe, our BSI accreditation represents the latest and highest standard of environmental impact awareness, operational control and use of materials.

Amtico Marine is a practical, dryback LVT designed for easy handling and straightforward installation. Please follow these preparation and installation guidelines to ensure a perfect fit.



Areas of Use

Amtico Marine is suitable for interior use only on ships and in other marine installations. Amtico Marine LVT products are approved by Lloyd's Register Marine Deutschland GmbH (LRMD) and Lloyd's Register Marine limited (LRM Ltd) as compliant with the Marine Equipment Directive and SOLAS.

Receiving materials, Conditioning & Storage

Before laying flooring, all materials must be checked to ensure that the batches are identical and free from defects. Complaints with regard to clearly identifiable defects cannot be accepted once the flooring has been laid.

Boxes of tiles should be removed from pallets and separated from one another as part of the acclimatisation process. Ensure that the heating/air conditioning is fitted and operating. Alternatively, temporary heating or cooling may be used to maintain a constant temperature within the specified range.

Tiles, adhesive and subfloor must be allowed to stabilise to a constant temperature between 18°C-27°C for a period of at least 24 hours before, during and after installation. If tiles and adhesive have been stored outside of this temperature range, then it is recommended that acclimatisation is increased to 48 hours. Tiles must be stored flat and kept away from direct sunlight, heaters or air vents for proper conditioning.

Preparation and installation should not begin until all other trades have been completed.

Subfloors

Preparation

The suitability of subfloors and site conditions must be assessed prior to beginning an installation to ensure that they are in accordance with Amtico International, subfloor manufacturers' guidelines, national standards and within MED requirements. These must be of sound construction, hard, smooth and clean (free from grease, dust and other foreign matter), dry and free from cracks and defects.

Existing Resilient Floors:

It is recommended that Amtico Marine is not directly applied over existing resilient flooring. Generally, the old flooring should be removed and the base prepared to suit the type of subfloor uncovered

Absorbent Subfloors / Smoothing Compounds:

Most subfloors will require an application of a compatible smoothing compound to provide a hard, smooth and level surface to which adhesive and tiles can be applied. Generally these compounds should be applied at a minimum of 3mm thickness. Consult the manufacturer for detailed guidance.

Non-absorbent Subfloors / Resin Based Substrates:

Non-absorbent subfloors should be shot blasted or abraded to create a more absorbent surface. It is then possible to bond directly using urethane adhesives.

Alternatively and in most instances, a smoothing compound, generally applied at a minimum of 3mm thickness can be applied.

Metal:

Direct Application:

The metal surface shall be cleaned/degreased and then prepared by grinding or scarifying to ensure that it is clean and free from any contamination, such as rust or metal oxide. It should be mechanically abraded to give a surface key. It is then possible to bond directly using urethane adhesives.

Indirect Application:

The metal surface shall be cleaned/degreased and then prepared by grinding or scarifying to ensure that it is clean and free from any contamination, such as rust or metal oxide. It should be mechanically abraded to give a surface key. A smoothing compound, generally applied at a minimum of 3mm thickness can then be applied.

Wood Based Substrates:

All existing timber decking must be overlaid with minimum 6mm flooring or Marine grade plywood. A suitable fibrereinforced smoothing compound should be used to smooth the entire floor area.

Moisture

Substrates should be sufficiently dry, the relative humidity shall not exceed the adhesive/subfloor manufacturers' recommendation or regulations. Moisture measurements shall be documented prior installation.

Adhesive Selection & Application

Amtico Marine must be installed using specified adhesives. Please refer to Amtico Marine Module B for the current range.

Adhesive selection should be based on the conditions on site.

For directly bonding to non-absorbent subfloors only urethane based adhesives should be considered. For absorbent subfloors all adhesives in the MED Module B can be used.

Please note that in areas exposed to direct sun or large temperature variations a 2-part urethane or high temperature adhesive must be used.

Follow the instructions on the packaging. Spread the adhesive evenly using an A2 trowel. Do not use worn trowels.

Only spread sufficient adhesive that can be covered within the recommended working time.

Amtico Marine tiles should be rolled with a 45kg (100lbs) roller after laying and before the adhesive sets - timing will depend on site conditions and adhesive selection - see data sheets for more information. Always clean away excess adhesive before it is allowed to dry - use a soft cloth moistened with water.

Do not walk on newly installed floors. Furnishings or equipment can be positioned once the adhesive has fully cured, Refer to the instructions for the adhesive used.

The floor should not be cleaned for 48 hours following installation.

Cleaning and Maintenance

For the full Amtico cleaning and maintenance guidelines please refer to **amtico.com**





Amtico UK & European Sales

Solar Park Southside Solihull, West Midlands B90 4SH, UK +44 (0) 121 745 0800 samples@amtico.com

Amtico International Sucursal En España

Calle Boix Y Morer 6, 2 Derecha 28003 Madrid, Spain +34 (0) 91 335 24 94 info@amtico.es

Amtico Head Office

Kingfield Road Coventry CV6 5AA, UK +44 (0) 24 7686 1400 samples@amtico.com

Amtico International Germany

Grand Bateau Hammer Straße 17 40219 Düsseldorf +49 (0) 211 361 155 0 info@amtico.de

Amtico International France

36 Avenue Hoche 75008 Paris, France +33 (0) 155 38 95 70 info@amtico.fr

Amtico International Scandinavia

S:t Olofsgatan 11A 753 21 Uppsala Sweden +46 (0) 8 584 233 24 info@amtico.se

Amtico International Asia

Room 905 9/F., OfficePlus @ Wan Chai 303 Hennessy Road, HK +852 2327 7703 samples@amtico.com

Amtico International Middle East, Africa & India

8th Floor Building Number 2 J&G DMCC, Dubai, UAE +971 (0) 50 192 33 46 samples@amtico.com

Amtico International Pty Ltd Australia & New Zealand

Unit 1, 40 Mill Street, Yarrabilba 4207 Australia australia.customerservice@amtico.com

amtico.com

Visit amtico.com for more information on our product range, inspiring ideas, maintenance and installation advice. Every effort is made to achieve accurate reproduction of products in this brochure, however printing limitations can be misleading. Selection of products should be made from actual samples. Samples are small pieces cut from standard tiles. They give only a general indication of the design. Tone and shading can vary slightly from batch to batch and it is not possible to guarantee that the sample will exactly match the material supplied. The policy of the Company is one of continuous development and improvement and the right is reserved to add or delete from the range or change patterns without prior notification. All metric sizes are rounded. All products are manufactured in line with EN ISO 10582. Brochure correct at the time of printing.

